Unintentional Drug Overdose Deaths North Central Health District, January 1 – December 31, 2021

Victim Characteristics Total		North Central Resident ^a n (%) ^c		North Central Occurrent ^b n (%) ^c		Connecticut n (%) ^c	
		Sex	67	(100.0)		(200.0)	1001
Male	48	(71.6)	43	(71.7)	1117	(73.0)	
Female	19	(28.4)	17	(28.3)	414	(27.0)	
Unknown/missing	0	(0.0)	0	(0.0)	0	(0.0)	
Age		(= = /		()		(/	
Mean	44.1		45.0		45.8		
Range	17–72		17–72		14-73		
0–14	0	(0.0)	0	(0.0)	1	(0.1)	
15–24	4	(6.0)	2	(3.3)	61	(4.0)	
25–34	15	(22.4)	14	(23.3)	260	(17.0)	
35–44	19	(28.4)	16	(26.7)	384	(25.1)	
45–54	12	(17.9)	12	(20.0)	378	(24.7)	
55–64	12	(17.9)	11	(18.3)	371	(24.2)	
65+	5	(7.5)	5	(8.3)	76	(5.0)	
Unknown/missing	0	(0.0)	0	(0.0)	0	(0.0)	
Race/ethnicity							
Non-Hispanic, White	53	(79.1)	43	(71.7)	966	(63.1)	
Non-Hispanic, Black	5	(7.5)	7	(11.7)	274	(17.9)	
Hispanic	7	(10.4)	8	(13.3)	270	(17.6)	
Non-Hispanic, Other race	2	(3.0)	2	(3.3)	21	(1.4)	
Unknown/missing	0	(0.0)	0	(0.0)	0	(0.0)	
Homeless							
No	63	(94.0)	58	(96.7)	1448	(94.6)	
Yes	3	(4.5)	2	(3.3)	41	(2.7)	
Unknown/missing	1	(1.5)	0	(0.0)	42	(2.7)	
Location of injury/overdose							
House/apartment	55	(82.1)	54	(90.0)	1198	(78.2)	
Hotel/motel	4	(6.0)	5	(8.3)	124	(8.1)	
Supervised residential facility (e.g., shelter, sober house)	0	(0.0)	0	(0.0)	21	(1.4)	
Motor vehicle	4	(6.0)	1	(1.7)	81	(5.3)	
Other (e.g., sidewalk, parking lot, commercial establishment, etc.)	2	(3.0)	0	(0.0)	99	(6.5)	
Unknown/missing	2	(3.0)	0	(0.0)	8	(0.5)	
Type of substances causing the death ^d							
Any opioid	60	(89.6)	54	(90.0)	1417	(92.6)	
Any benzodiazepine	11	(16.4)	9	(15.0)	303	(19.8)	
Any opioid and any benzodiazepine	10	(14.9)	8	(13.3)	281	(18.4)	
Heroin	4	(6.0)	2	(3.3)	117	(7.6)	
Fentanyl ^e	54	(80.6)	49	(81.7)	1314	(85.8)	
Any stimulant (cocaine/amphetamine)	22	(32.8)	18	(30.0)	608	(39.7)	
Naloxone Administered							
Yes ^f	16	(23.9)	16	(26.7)	450	(29.4)	
Yes, unknown by whom	11	(16.4)	11	(18.3)	235	(15.3)	
Yes, by EMS/fire	1	(1.5)	2	(3.3)	150	(9.8)	
Yes, by police	1	(1.5)	1	(1.7)	12	(8.0)	
Yes, by hospital	1	(1.5)	0	(0.0)	30	(2.0)	
Yes, by bystander	3	(4.5)	3	(5.0)	53	(3.5)	
Yes, by other	0	(0.0)	0	(0.0)	2	(0.1)	
No/unknown/missing	51	(76.1)	44	(73.3)	1081	(70.6)	

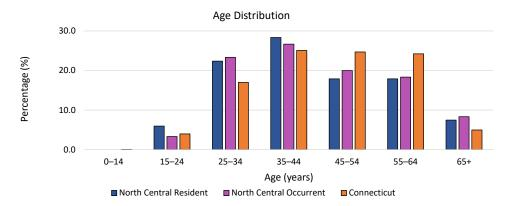


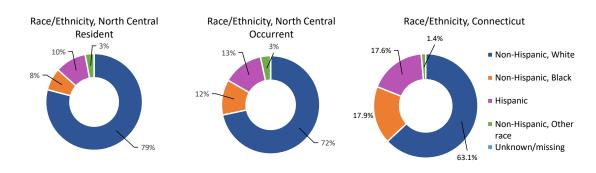
Includes only overdoses to North Central residents, regardless of where the overdose occurred
 Includes only overdoses that occurred in North Central, regardless of residence
 Percentages may not add to 100% because of rounding
 Categories are not mutually exclusive, multiple types of drugs may contribute to causing the death

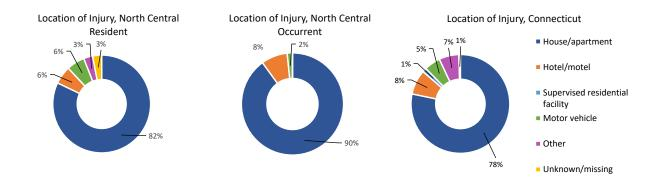
Includes both prescription and illicit Fentanyl

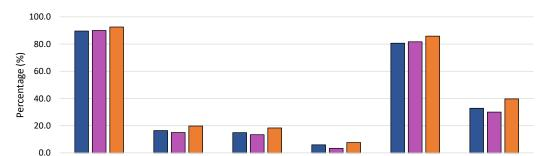
f Total number of victims that received naloxone; naloxone may have been administered more than once

Unintentional Drug Overdose Deaths North Central Health District, January 1 – December 31, 2021









benzodiazepine

■ North Central Occurrent

Heroin

Fentanyl

Any benzodiazepine Any opioid and any

■ North Central Resident

Type of Substances Causing the Death



Any stimulant

Any opioid